

S[®]-60 XC[™], S-65 XC, S-60 TraX[™] & S-65 TraX

151 L

132 L

114 L

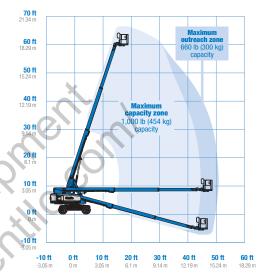
11,412 kg

13,154 kg

Specifications

Models	S-60 XC & S-60 TraX		S-65 XC & S	S-65 XC & S-65 TraX	
Measurements	US	Metric	US	Metric	
Working height maximum*	66 ft	20.29 m	71 ft	21.81 m	
Platform height maximum	60 ft	18.29 m	65 ft	19.81 m	
Horizontal reach maximum	48 ft 7 in	14.80 m	54 ft 2 in	16.51 m	
Below ground reach	5 ft 5 in	1.65 m	8 ft 8 in	2.65 m	
APlatform length - 8 ft model	3 ft	0.91 m	3 ft	0.91 m	
Platform length - 6ft model	2 ft 6 in	0.76 m	2 ft 6 in	0.76 m	
Platform width - 8 ft model	8 ft	2.44 m	8 ft	2.44 m	
Platform width - 6ft model	6 ft	1.83 m	6 ft	1.83 m	
AHeight - stowed (tires)	9 ft 2 in	2.80 m	9 ft 3 in	2.81 m	
- stowed (TraX)	9 ft 2 in	2.80 m	9 ft 3 in	2.81 m	
Length - stowed (tires)	28 ft 7 in	8.71 m	32 ft	9.76 m	
- stowed (TraX)	28 ft 7 in	8.71 m	32 ft	9.76 m	
- stowed (jib tucked under)	-	-	25 ft 7 in	7.80 m 🖕	
AWidth (tires)	8 ft 2 in	2.49 m	8 ft 2 in	2.49 m	
(TraX)	8 ft 5-11/16 in	2.58 m	8 ft 5-11/16 in	2.58 m	
Wheelbase	8 ft 2 in	2.49 m	8 ft 2 in	2.49 m	
Ground clearance - center (tires)	16.3 in	0.41 m	16.3 in	0.41 m	
- center (TraX)	16.3 in	0.41 m	16.3 in	0.41 m	

Range Of Motion S-60 XC & S-60 TraX



Productivity

Maximum lift capacity - unrestricted	660 lb	300 kg	660 lb	300 kg		
- restricted	1,000 lb	454 kg	1,000 lb	454 kg		
Platform rotation	160°	160°	160°	160°		
Vertical jib rotation - up/down	-	-	133° (+ 79° / -54°	2)		
Turntable rotation	360° continuous		360° continuous			
Turntable tailswing	4 ft 7.5 in	1.41 m	4 ft 7.5 in	1.41 m		
Drive speed - stowed (tires)	3.0 mph	4.8 km/h	3.0 mph	4.8 km/h		
- stowed (TraX)	2.3 mph	3.7 km/h	2.3 mph	3.7 km/h		
- raised/extended (tires)	1 ft/s	0.3 m/s	1 ft/s	0.3 m/s		
 raised/extended (TraX) 	0.7 ft/s	0.2 m/s	0.7 ft/s	0.2 m/s		
Gradeability - stowed**	45%	5	45%			
Turning radius - inside (tires)	7 ft 9 in	2.40 m	7 ft 9 in	2.40 m		
- inside (TraX)	11 ft 5 in	3.48 m	11 ft 5 in	3.48 m		
Turning radius - outside (tires)	18 ft 2 in	5.50 m	18 ft 2 in	5.50 m		
- outside (TraX)	21 ft 4 in	6.50 m	21 ft 4 in	6.50 m		
Controls	12 V DC proportional 12 V DC proportional					
Tires - RT foam filled	355/55D 625		355/55D 625			
TraX - Track system	Vermeer Track System		Vermeer Track System			
Ground pressure - tires	90 psi	620 kPa	90 psi	620 kPa		
Ground pressure - TraX	23 psi	158 kPa	23 psi	158 kPa		
Power	11.1					
Power source (tires)	wer source (tires) 48 hp (35.79 kW) Deutz diesel T4f D2.9L4 48 hp (35,79 kW) Deutz diesel T4i D2011L03i					
\sim () [*]						
49 hp (36.54 kW) Perkins turbo diesel T4f 404F-E22T						

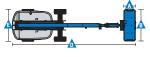
51 hp (38kW) Perkins Diesel 404D-22 74 hp (55.18 kW) Deutz turbo diesel T4i D2011L04i 74 hp, Deutz Turbo Diesel T4f TD2.9L4 60 hp (44.74 kW) Ford gas/LPG MSG425 Auxiliary power unit 12 V DC 12 V DC Hydraulic tank capacity 40 gal 151 L 40 gal Fuel tank capacity - diesel 132 L 35 gal 35 gal 30 gal 114 L 30 gal - gas Weight'

 Tires
 22,930 lb
 10,401 kg
 25,160 lb
 11

 Trax
 26,840 lb
 12,174 kg
 29,000 lb
 13

 Standards Compliance
 ANSI/SAIA A92.20, CSA B354.7, GB 25849, EN 280, AS/NZS 1418.10



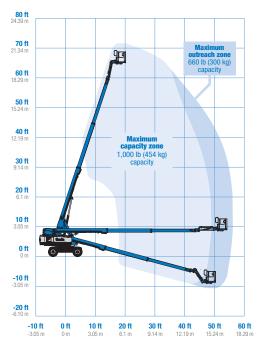






www.genielift.com

Range Of Motion S-65 XC & S-65 TraX



* The metric equivalent of working height adds 2 m to platform height. U.S. adds 6 ft to platform height.

** Gradeability applies to driving on slopes, see operator's manual for details regarding slope ratings.

*** Weight will vary depending on slope, see operator's manual for details regarding slope ratings.



Self-Propelled Telescopic Booms S°-60 XC[™], S-65 XC, S-60 TraX[™] & S-65 TraX

Features

Standard Features

Measurements

S-60 XC & S-60 TraX

- 66 ft(20.29 m) working height
- 48 ft 7 in (14.80 m) horizontal reach
- 660 lb (300 kg) unrestricted and 1,000 lb (454 kg) restricted lift capacity

S-65 XC & S-65 TraX

- 71 ft (21.81 m) working height
- 54 ft 2 in (16.51 m) horizontal reach
- 660 lb (300 kg) unrestricted and 1,000 lb (454 kg) restricted lift capacity

Productivity

- Self-leveling platform
- 160° hydraulic platform rotation
- Proportional joystick controls
- Fuel select switch on platform and ground control panels (Gas/LPG models)
- Active oscillation
- Flashing beacon and travel alarm
- Drive enable
- AC power cord to platform
- Horn
- Hour meter
- Tilt alarm
- Descent alarm
- 360° continuous turntable rotation
- Positive traction drive
- Two speed wheel motors
- Platform Load sense system
- Entry Toeboard
- Hydraulic oil cooler
- Alarm package
- Work tray
- Lift Guard[™] Contact Alarma

Power

- 12 V DC auxiliary power
- Anti-restart engine protection
- Auto engine fault shutdown
- Swing out engine tray
- Engine gauge package

Drive Options

S60 0210A. Part No. 127275

- 4WD
- Intake air heater (Deutz engine)

Genie United States

6464 185th Ave. NE Redmond, WA 98052 Telephone +1 (425) 881-1800 Toll Free in USA/Canada +1 (800)-536-1800 Fax +1 (425) 883-3475

Easily Configured To Meet Your Needs

Platform Options

- Steel 8 ft (2.44 m) tri entry with side swing gate (standard)
- Steel 6 ft (1.83 m) dual entry with side swing gate

Jib Options

- Non-jib (S-60 only)
- 5 ft (1.52 m) jib boom (S-65 only)

Engine Options

- 48 hp (35.79 kW) Deutz diesel T4f D2.9L4
- 48 hp (35.79 kW) Deutz diesel T4i D2011L03i
- 49 hp (36.54 kW) Perkins turbo diesel T4f 404F-E22T
- 51 hp (38kW) Perkins Diesel 404D-22
- 74 hp (55.18 kW) Deutz turbo diesel T4i D2011L04i
- 74 hp, Deutz Turbo Diesel T4f TD2.9L460 hp (44.74 kW) Ford gas/LPG
- MSG425

Tire Options

- Rough terrain foam-filled (standard)
- on Rough terrain non-marking foam-filled • Trax (Vermeer track system)

Options & Accessories

Productivity Options

- Lift Guard Platform Mesh Half
- Lift Guard Platform Mesh Full
- Lift Guard Platform Mesh Screen (8ft platform only)
- Platform top auxiliary rail
- Lift Power[™]
 - 3 kW AC Generator
 - 12 kW 240 V / 60 Hz Welder Ready package
 - 7kw Welder Ready package
 - 12 kW Welder Equipped, Select Lincoln or Miller (12 kW options include a fire extinguisher and fireproof sleeves)
- Air line to platform
- Specialty hydraulic oil (cold weather, fire resistant, or biodegradable)
- Hostile environment kit
- Deluxe hostile environment kitAircraft protection package
- (6 ft platform)
- Thumb rocker steer
- Panel cradle package
- Lockable platform control box covers
- Second battery
- Tow package
- Work lights package (2 on chassis, 2 on platform)
- Operator Protective Structure*****
- Fall Arrest Bar

Power Options

- Engine gauge package***
- Cold Weather Packages
- Diesel scrubber/muffler (catalytic muffler)****
- LPG tank 33.5 lb (15.19 kg) capacity

www.genielift.com

- Intake air pre-cleaner****
- Positive air shutoff system (Deutz engine only)

* Also available as Tier 4i in limited regions

** Available only with Track system option *** Available only with Ford engine

**** Available only with Tier 4i diesel engines

***** Available through aftermarket parts only



and/or their subsidiaries in the USA and many other countries. Terex, Genie and AWP are registered trademarks of Terex Corporation or its subsidiaries. © 2019 Terex Corporation

Effective Date: January, 2019. Product specifications and prices are subject to change without notice or obligation. The photographs and/or drawings in this document are for illustrative purposes only. Refer to the appropriate Operator's Manual for instructions on the proper use of this equipment. Failure to follow the appropriate Operator's Manual when using our equipment to ro otherwise act irresponsibly may result in serious injury or dearbox the part of the particular and the product and sale and we make no other warranty, express or implied. Products and services and services listed may be trademarks, service marks or trade names of Terex Corporation.